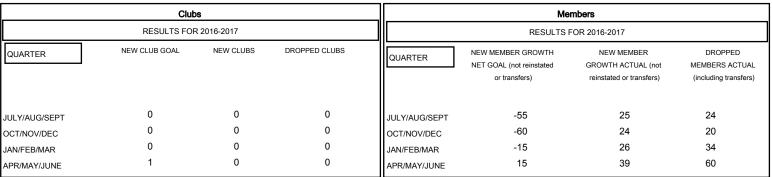


MONTHLY MEMBERSHIP PROGRESS REPORT

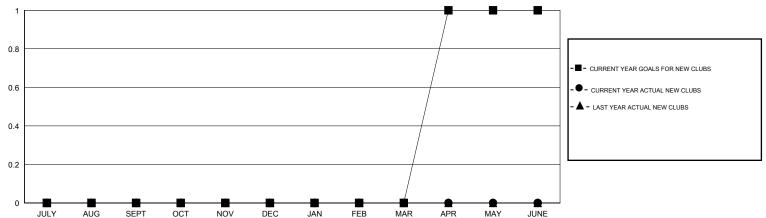
District 26 M6

Results as of: 6/30/2017

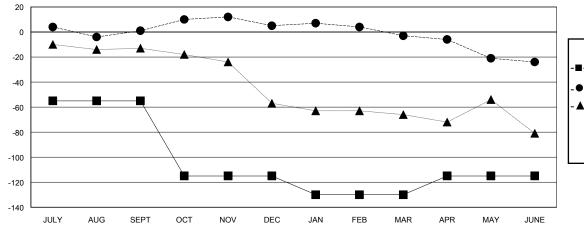
GMT: OPEN LOCATION MISSOURI GMT CA



GOALS AND ACTUAL NEW CLUBS CUMULATIVE



GOALS AND ACTUAL MEMBERS CUMULATIVE



-■-	NEW MEMBER GROWTH NET GOAL

- ● - NEW MEMBER GROWTH ACTUAL
- ▲ - LAST YEAR MEMBERSHIP ACTUAL

DROPPED CLUBS: 0	
DROPPED MEMBERS	
DECEASED	17
CLUB CANCELLED	0
OTHER	121
TOTAL	138

MBR0181

35 CLUBS OF 46 ADDED 1 OR MORE	GENDER DISTRIBUTION		
NEW MEMBERS	MALE	775 (69.63%)	
	FEMALE	338 (30.37%)	
			_

CLICK HERE FOR CUMULATIVE

MEMBERSHIP DATA

FAMILY MEMBERS PAYING HALF
DUES

TOTAL FAMILY UNIT MEMBERS

247

125